# **Crypto Daily Summary**

24 July 2022



#### **Headlines**

Crypto assets gave back some gains at the end of the week. Bitcoin is up 9% in last week and Ethereum a tasty 24%.

Shitcoins generally advanced during the week with gains of 7% to 24%.

The Crown Prince of Dubai set out a 5 year plan the "Dubai Metaverse Strategy" to attract 5000 Blockchain companies.

### **Major Coin Summary**

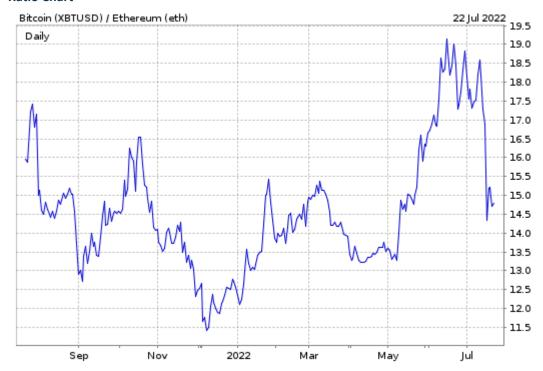
Name	Close	Daily Ch %	Wk Ch	Wk Ch %	RSI
Bitcoin	22,706.28	-2.1%	+1877.61	+9.0%	52
Ethereum	1,536.12	-2.6%	+302.03	+24.5%	59
Nasdaq Crypto Index	1,354.94	-2.3%	+134.41	+11.0%	55

© 2022 Stockcube Research Ltd Page 1 of 8





#### **Ratio Chart**



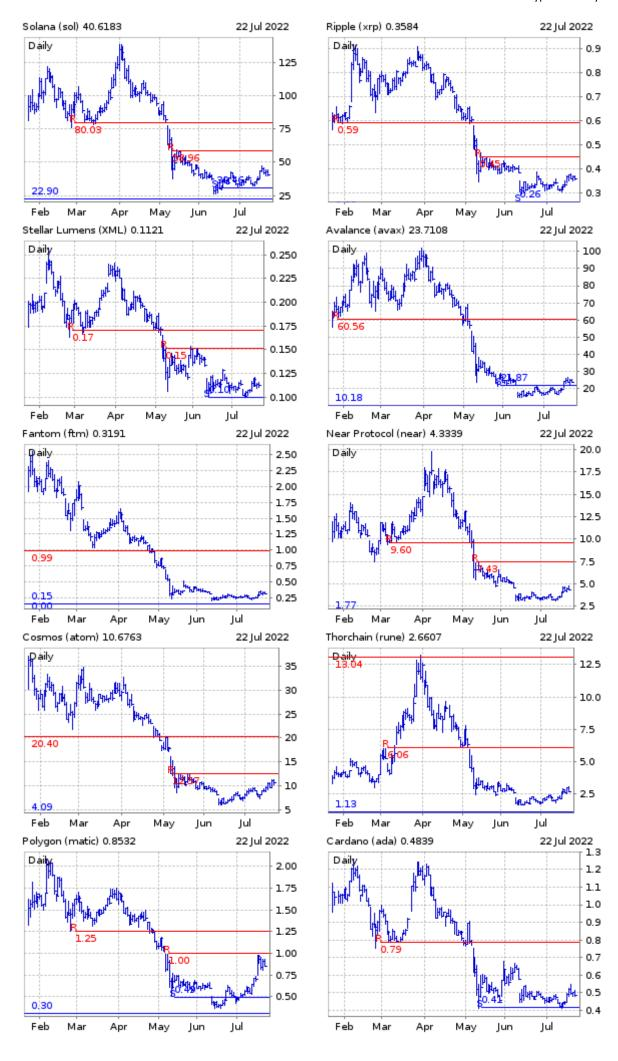
© 2022 Stockcube Research Ltd Page 2 of 8



# **Shitcoin Summary Table**

Name	Close	Daily Δ%	Wk∆%	RSI	Trend		
Smart Contract Coins							
Binance Coin	263.08	-1.1%	+10.3%	59	-1		
Near Protocol	4.33	-1.2%	+23.8%	58	-19		
Stellar Lumens	.11	-1.4%	+4.4%	50	-1		
Ripple	.36	-2.2%	+7.2%	55	-10		
Cardano	.48	-3.2%	+9.4%	50	-10		
Cosmos	10.68	-3.6%	+17.9%	65	-10		
Fantom	.32	-3.9%	+24.4%	59	-19		
Avalance	23.71	-5.4%	+22.4%	60	-19		
Polygon	.85	-5.9%	+21.2%	66	-10		
Solana	40.62	-6.0%	+8.6%	58	-19		
Thorchain	2.66	-10.8%	+22.2%	58	-19		
Cross Chain Coins							
Chainlink	6.80	-2.7%	+7.7%	51	-10		
Polkadot	7.31	-2.9%	+7.4%	50	-19		
Privacy Coins							
Monero	149.32	-1.3%	+7.5%	61	-1		
Stellar Lumens	.11	-1.4%	+4.4%	50	-1		
Memecoins							
Dogecoin	.07	-3.3%	+7.5%	57	-10		
Gaming Coins							
Decentraland	.94	-0.5%	+10.6%	55	-19		
Theta Network	1.24	-1.4%	+6.1%	53	-19		
The Sandbox	1.34	-3.4%	+10.8%	63	-10		

© 2022 Stockcube Research Ltd Page 3 of 8



© 2022 Stockcube Research Ltd Page 4 of 8



© 2022 Stockcube Research Ltd Page 5 of 8

# **Crypto Funds**

Name	Close	Daily Ch %	Wk Ch %	Trend Score	RSI
<b>Bitcoin Investment Trust</b>	14.93	+1.5%	+10.8%	n/a	49
<b>Grayscale Ethereum Trust</b>	9.35	+6.9%	+7.0%	n/a	40



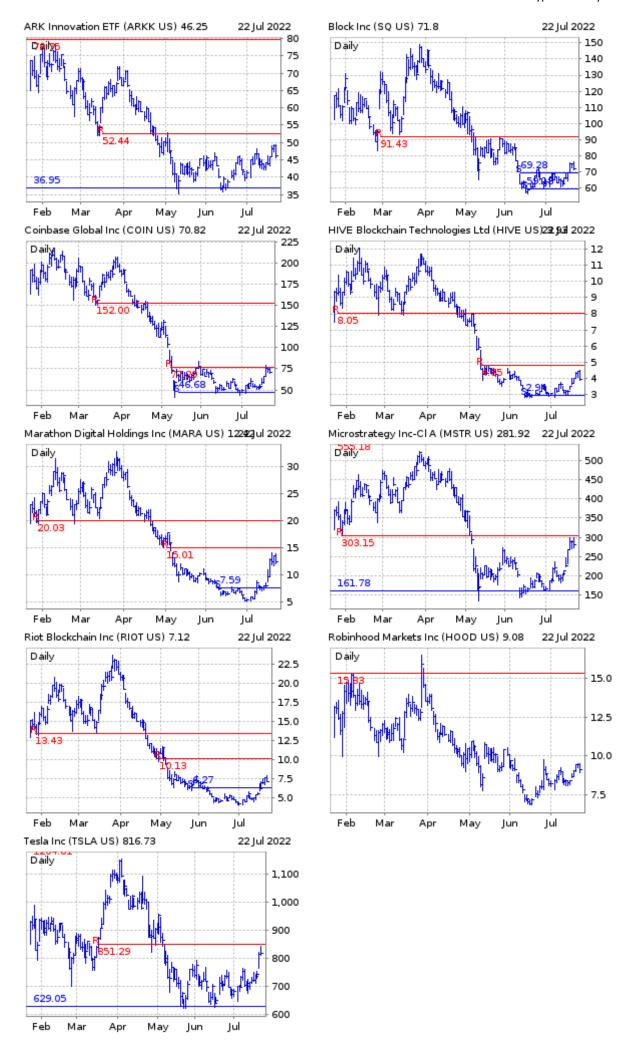


# **Crypto Related Assets**

Name	Close	Daily Ch %	Wk Ch %	Trend Score	RSI
ARK Innovation ETF	46.25	-5.5%	+4.9%	-1	61
Block Inc	71.80	-4.0%	+8.8%	-1	59
Coinbase Global Inc	70.82	-4.3%	+31.7%	-10	60
HIVE Blockchain Technologies Ltd	3.93	-11.7%	+11.3%	-10	59
Marathon Digital Holdings Inc	12.42	-7.9%	+54.5%	-10	66
Microstrategy Inc-Cl A	281.92	-2.7%	+31.8%	+1	70
Riot Blockchain Inc	7.12	-6.6%	+27.8%	-10	63
Robinhood Markets Inc	9.08	-3.5%	+8.0%	-1	63
Tesla Inc	816.73	+0.2%	+13.4%	-1	65

Crypto related assets also gave back gains on Friday but remain substantially positive on the week. Marathon Digital is up 54% followed by Microstrategy and Coinbase at 32% each.

© 2022 Stockcube Research Ltd Page 6 of 8



© 2022 Stockcube Research Ltd Page 7 of 8

The information is provided as general market commentary and should not be the basis for making investment d ecisions or be construed as investment advice with respect to any digital asset. Any person considering trading digital assets should seek independent advice on the suitability of any particular digital asset. Planet Crypto Web Publishing disclaims any liability arising from the use of the information provided.

Copyright 2022 Planet Crypto Web Publishing Limited

© 2022 Stockcube Research Ltd Page 8 of 8