Crypto Daily Summary

12 August 2022



Headlines



Crypto assets generally moved lower yesterday after recent rally.

BlackRock launches spot Bitcoin private trust for its clients.

Bitcoin mining companies have seen a sharp recovery in share prices, which have doubled in a month, as a result of higher mining prices and recovery in asset prices, as well as increases in production.

Major Coin Summary

© 2022 Stockcube Research Ltd Page 1 of 8

Name	Close	Daily Ch %	Wk Ch	Wk Ch %	RSI
Bitcoin	23,952.56	-0.1%	+1321.27	+5.8%	61
Ethereum	1,881.43	+1.5%	+269.01	+16.7%	69
Nasdaq Crypto Index	1,513.63	+2.2%	+143.64	+10.5%	64

Bitcoin encounters some resistance at 25000, Ethereum has next resistance at 2000.

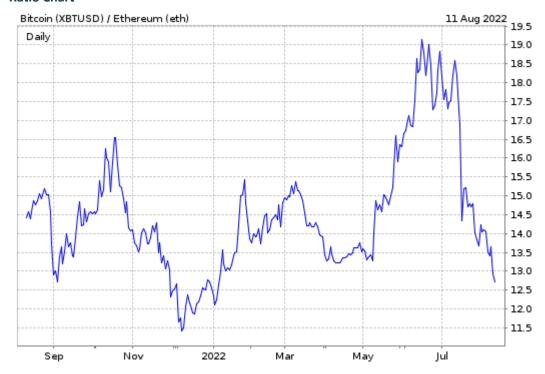




The Ratio chart moves lower with support around 12

© 2022 Stockcube Research Ltd Page 2 of 8

Ratio Chart



Shitcoins generally gave up some recent gains but retain weekly advances.

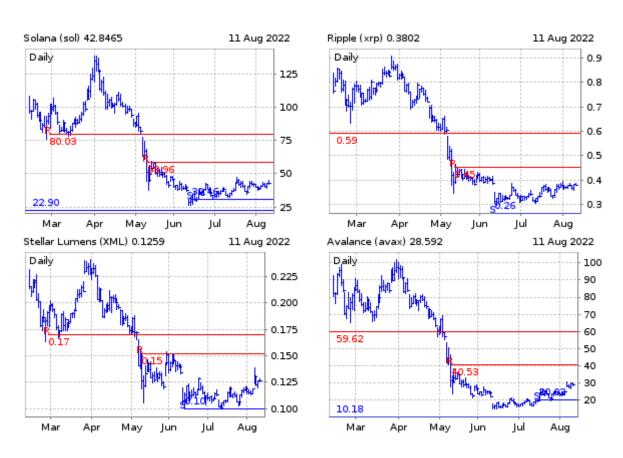


Shitcoin Summary Table

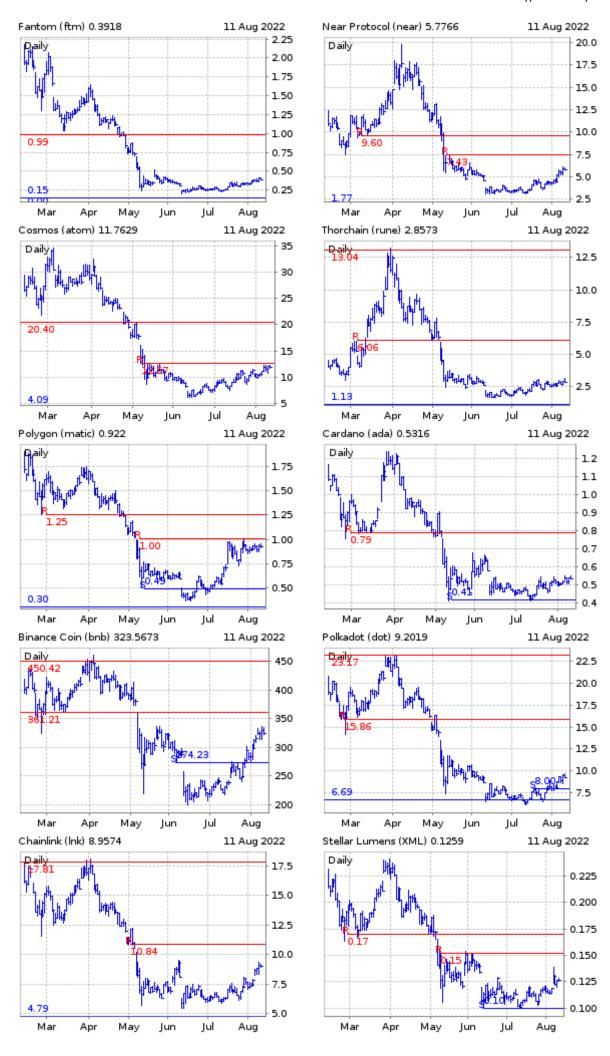
Name	Close	Daily Δ%	Wk∆%	RSI	Trend	
Smart Contract Coins						
Solana	42.85	+0.8%	+10.2%	56	-19	
Stellar Lumens	.13	+0.0%	+10.3%	57	-10	
Ripple	.38	-0.2%	+2.4%	59	-19	
Cardano	.53	-1.2%	+5.8%	57	-19	
Binance Coin	323.57	-1.6%	+3.8%	70	+8	
Polygon	.92	-1.6%	+3.0%	66	+9	
Cosmos	11.76	-1.9%	+12.9%	59	-10	

© 2022 Stockcube Research Ltd Page 3 of 8

Avalance	28.59	-2.2%	+22.2%	65	-19			
Thorchain	2.86	-2.5%	+10.7%	57	-19			
Near Protocol	5.78	-2.5%	+29.9%	68	-10			
Fantom	.39	-4.2%	+7.0%	65	-19			
Cross Chain Coir	Cross Chain Coins							
Chainlink	8.96	-1.0%	+21.5%	66	-10			
Polkadot	9.20	-3.0%	+13.5%	62	-19			
Privacy Coins								
Stellar Lumens	.13	+0.0%	+10.3%	57	-10			
Monero	159.20	-5.0%	-0.1%	64	+9			
Memecoins								
Dogecoin	.07	-0.6%	+5.0%	51	-19			
Gaming Coins								
The Sandbox	1.33	-1.7%	+1.6%	54	-19			
Decentraland	1.06	-1.9%	+5.6%	57	-19			
Theta Network	1.58	-2.4%	+10.9%	60	-10			



© 2022 Stockcube Research Ltd Page 4 of 8



© 2022 Stockcube Research Ltd Page 5 of 8





Crypto Funds

Name	Close	Daily Ch %	Wk Ch %	Trend Score	RSI
Bitcoin Investment Trust	15.57	+2.8%	+9.7%	n/a	60
Grayscale Ethereum Trust	9.35	+6.9%	+7.0%	n/a	40



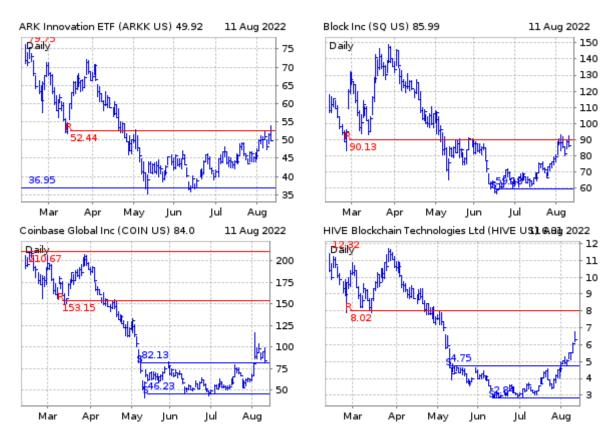


© 2022 Stockcube Research Ltd Page 6 of 8

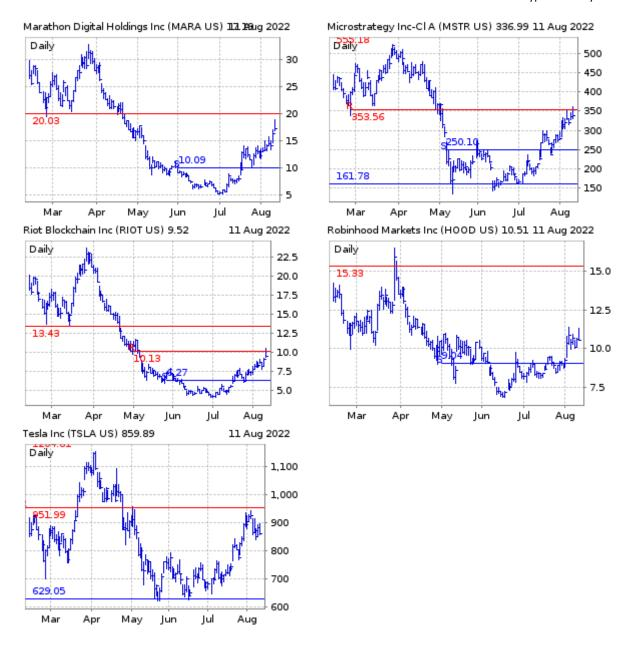
Crypto Related Assets

Name	Close	Daily Ch %	Wk Ch %	Trend Score	RSI
ARK Innovation ETF	49.92	-3.2%	-0.5%	+9	60
Block Inc	85.99	-3.2%	-4.1%	+9	64
Coinbase Global Inc	84.00	-10.8%	-5.5%	0	62
HIVE Blockchain Technologies Ltd	6.31	+4.1%	+28.3%	-1	74
Marathon Digital Holdings Inc	17.19	+5.1%	+28.1%	+8	74
Microstrategy Inc-Cl A	336.99	+0.4%	+8.9%	+8	72
Riot Blockchain Inc	9.52	+4.5%	+16.4%	-3	74
Robinhood Markets Inc	10.51	-0.7%	-3.4%	+9	64
Tesla Inc	859.89	-2.6%	-7.1%	+9	65

Crypto related equities were mixed, with a 10% down move in Coinbase after strong recent rally, but more gains in Hive and Marathon.



© 2022 Stockcube Research Ltd Page 7 of 8



The information is provided as general market commentary and should not be the basis for making investment d ecisions or be construed as investment advice with respect to any digital asset. Any person considering trading digital assets should seek independent advice on the suitability of any particular digital asset. Planet Crypto Web Publishing disclaims any liability arising from the use of the information provided.

Copyright 2022 Planet Crypto Web Publishing Limited

Data supplied by Brave New Coin.

© 2022 Stockcube Research Ltd Page 8 of 8