Crypto Daily Snapshot

5 August 2022



Headlines



Main Crypto assets drift lower; shitcoins mixed.

BlackRock partners with Coinbase to allow institutional investors access to Coinbase's trading, custody and reporting services. Coinbase shares rally sharply.

Blockchain analysis company Chainanalysis reported that 69% of all stolen Crypto funds this year came from cross-chain protocols which connect different blockchains.

Major Coin Summary

© 2022 Stockcube Research Ltd Page 1 of 8

Name	Close	Daily Ch %	Wk Ch	Wk Ch %	RSI
Bitcoin	22,631.29	-0.9%	-1223.92	-5.1%	56
Ethereum	1,612.42	-0.6%	-111.13	-6.4%	62
Nasdaq Crypto Index	1,369.99	-3.6%	-93.04	-6.4%	56

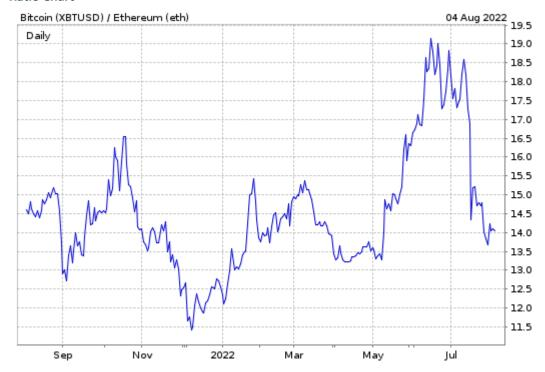
Bitcoin and Ethereum continued to drfit lower after recent up moves, encountering short term downtrends.





© 2022 Stockcube Research Ltd Page 2 of 8

Ratio Chart



Shitcoins were generally positive with Binance coin breaking short term resistance at 300, preserving its credentials as the best trending coin.

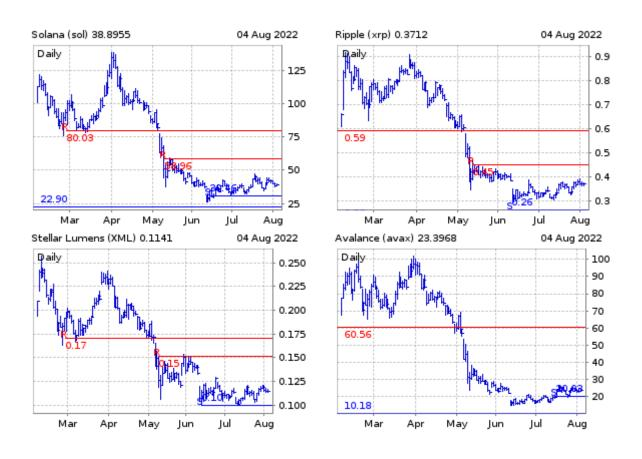


Shitcoin Summary Table

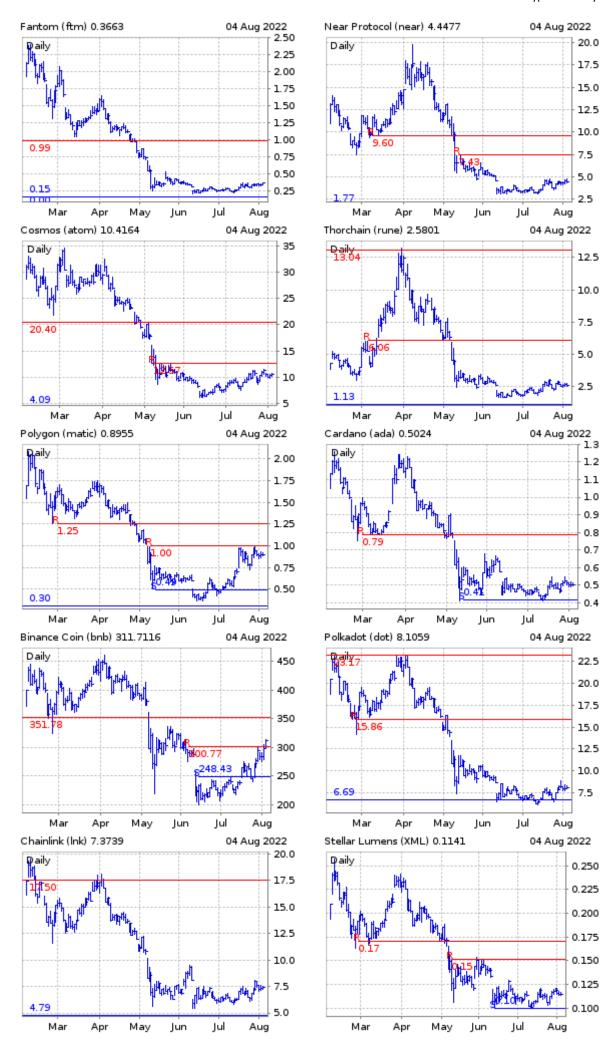
Name	Close	Daily Δ%	Wk∆%	RSI	Trend	
Smart Contract Coins						
Fantom	.37	+8.4%	+8.5%	62	-19	
Binance Coin	311.71	+4.4%	+12.4%	67	+1	
Cosmos	10.42	+1.8%	-4.4%	58	-10	
Avalance	23.40	+1.2%	-3.5%	56	-19	
Solana	38.90	+0.6%	-9.6%	50	-19	
Ripple	.37	+0.3%	-0.8%	52	-19	

© 2022 Stockcube Research Ltd Page 3 of 8

Polygon	.90	+0.2%	-4.4%	64	+9		
Cardano	.50	-0.1%	-2.2%	52	-19		
Stellar Lumens	.11	-0.3%	-2.4%	47	-10		
Near Protocol	4.45	-2.0%	+1.7%	57	-19		
Thorchain	2.58	-3.3%	-9.6%	56	-19		
Cross Chain Coir	ıs						
Chainlink	7.37	+1.3%	+2.1%	56	-10		
Polkadot	8.11	+1.1%	+3.2%	52	-19		
Privacy Coins							
Monero	159.40	+1.7%	-1.8%	66	-1		
Stellar Lumens	.11	-0.3%	-2.4%	47	-10		
Memecoins							
Dogecoin	.07	+1.8%	-2.2%	46	-19		
Gaming Coins							
The Sandbox	1.31	+3.1%	-3.8%	53	-10		
Decentraland	1.00	+2.8%	+2.0%	52	-19		
Theta Network	1.42	+2.6%	+5.3%	53	-19		



© 2022 Stockcube Research Ltd Page 4 of 8



© 2022 Stockcube Research Ltd Page 5 of 8





Crypto Funds

Name	Close	Daily Ch %	Wk Ch %	Trend Score	RSI
Bitcoin Investment Trust	14.19	-2.1%	-3.5%	n/a	52
Grayscale Ethereum Trust	9.35	+6.9%	+7.0%	n/a	40



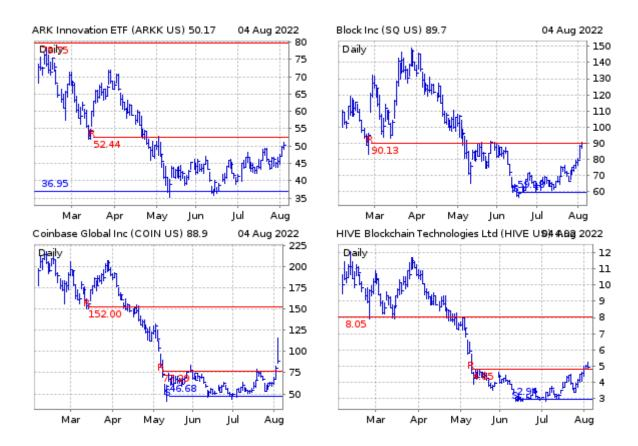


© 2022 Stockcube Research Ltd Page 6 of 8

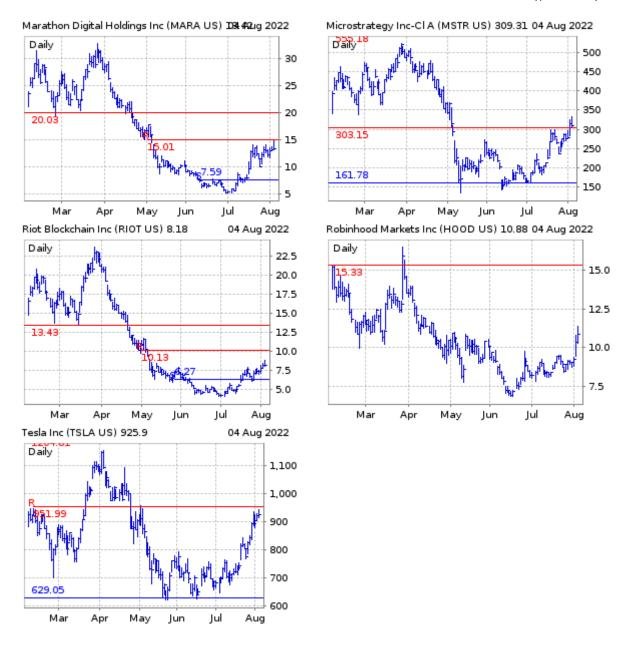
Crypto Related Assets

Name	Close	Daily Ch %	Wk Ch %	Trend Score	RSI
ARK Innovation ETF	50.17	+0.8%	+8.6%	+9	57
Block Inc	89.70	+1.9%	+20.1%	+1	64
Coinbase Global Inc	88.90	+10.0%	+42.8%	-10	64
HIVE Blockchain Technologies Ltd	4.92	-2.0%	+18.3%	-10	63
Marathon Digital Holdings Inc	13.42	+1.1%	+1.7%	0	65
Microstrategy Inc-Cl A	309.31	-1.4%	+12.2%	+11	65
Riot Blockchain Inc	8.18	+0.7%	+10.5%	-10	68
Robinhood Markets Inc	10.88	+5.5%	+19.4%	+11	62
Tesla Inc	925.90	+0.4%	+9.9%	+11	69

Within Crypto equities, Coinbase had a sharp upwards move, breaking resistance at 75 after a volatile intra-day move. The move was instigated as a result of Coinbase's deal with BlackRock. Hive, Microstrategy and Hive all remain at top of short term ranges or just through them.



© 2022 Stockcube Research Ltd Page 7 of 8



The information is provided as general market commentary and should not be the basis for making investment d ecisions or be construed as investment advice with respect to any digital asset. Any person considering trading digital assets should seek independent advice on the suitability of any particular digital asset. Planet Crypto Web Publishing disclaims any liability arising from the use of the information provided.

Copyright 2022 Planet Crypto Web Publishing Limited

© 2022 Stockcube Research Ltd Page 8 of 8