Crypto Daily Summary

3 September 2022



Headlines

Crypto assets have generally been mixed on the week.

El Salvador's \$1 Billion Volcano Bond offering maybe facing extinction on account of lack of investor interest.

Major Coin Summary

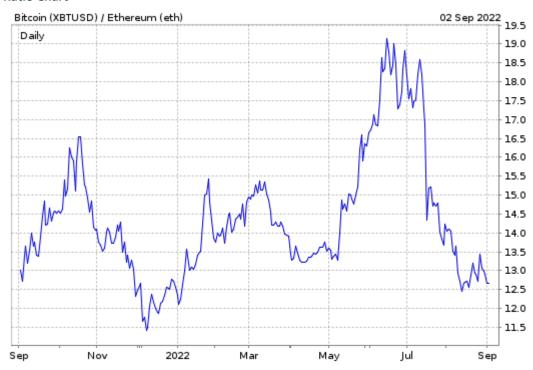
Name	Close	Daily Ch %	Wk Ch	Wk Ch %	RSI
Bitcoin	19,963.91	-0.8%	-322.72	-1.6%	45
Ethereum	1,575.18	-0.9%	+64.99	+4.3%	54
Nasdaq Crypto Index	1,250.54	-0.4%	-30.74	-2.4%	50

© 2022 Stockcube Research Ltd Page 1 of 8



Bitcoin still tests short term support around 20000, Ethereum remains above support at 1450.





Shitcoins are also mixed; better trending coins Cosmos and Polygon have gains of 9% and 13% on week.

© 2022 Stockcube Research Ltd Page 2 of 8



Shitcoin Summary Table

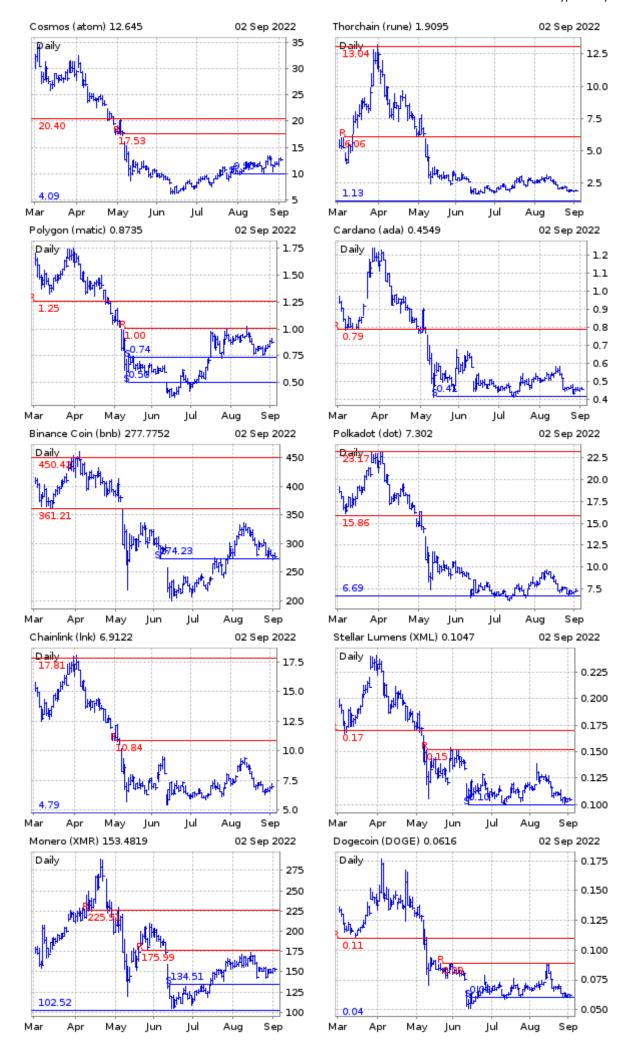
Close	Daily ∆%	Wk∆%	RSI	Trend		
Smart Contract Coins						
277.78	-0.2%	-0.8%	56	+9		
.33	-0.4%	-2.5%	48	-19		
.10	-0.5%	+0.6%	49	-19		
12.64	-0.8%	+9.4%	62	+9		
.45	-0.8%	+5.2%	48	-19		
31.30	-1.0%	-1.7%	43	-19		
.27	-1.0%	-1.7%	45	-19		
.87	-1.3%	+13.7%	55	+9		
1.91	-1.6%	-2.4%	44	-19		
18.91	-2.2%	-8.7%	47	-19		
4.19	-3.6%	+6.2%	53	-19		
Cross Chain Coins						
7.30	+1.5%	+5.3%	53	-19		
6.91	+0.1%	+6.6%	53	-10		
	277.78 .33 .10 12.64 .45 31.30 .27 .87 1.91 18.91 4.19 s 7.30	277.78	277.78 -0.2% -0.8% .33 -0.4% -2.5% .10 -0.5% +0.6% 12.64 -0.8% +9.4% .45 -0.8% +5.2% 31.30 -1.0% -1.7% .27 -1.0% -1.7% .87 -1.3% +13.7% 1.91 -1.6% -2.4% 18.91 -2.2% -8.7% 4.19 -3.6% +6.2% is 7.30 +1.5% +5.3%	277.78 -0.2% -0.8% 56 .33 -0.4% -2.5% 48 .10 -0.5% +0.6% 49 12.64 -0.8% +9.4% 62 .45 -0.8% +5.2% 48 31.30 -1.0% -1.7% 43 .27 -1.0% -1.7% 45 .87 -1.3% +13.7% 55 1.91 -1.6% -2.4% 44 18.91 -2.2% -8.7% 47 4.19 -3.6% +6.2% 53 18 -7.30 +1.5% +5.3% 53		

© 2022 Stockcube Research Ltd Page 3 of 8

Privacy Coins					
Stellar Lumens	.10	-0.5%	+0.6%	49	-19
Monero	153.48	-0.6%	+7.5%	51	+1
Memecoins					
Dogecoin	.06	-1.4%	-3.3%	49	-19
Gaming Coins					
Decentraland	.78	-0.5%	-0.3%	44	-19
The Sandbox	.93	-1.1%	-3.3%	37	-19
Theta Network	1.14	-2.6%	-2.4%	49	-19



© 2022 Stockcube Research Ltd Page 4 of 8



© 2022 Stockcube Research Ltd Page 5 of 8



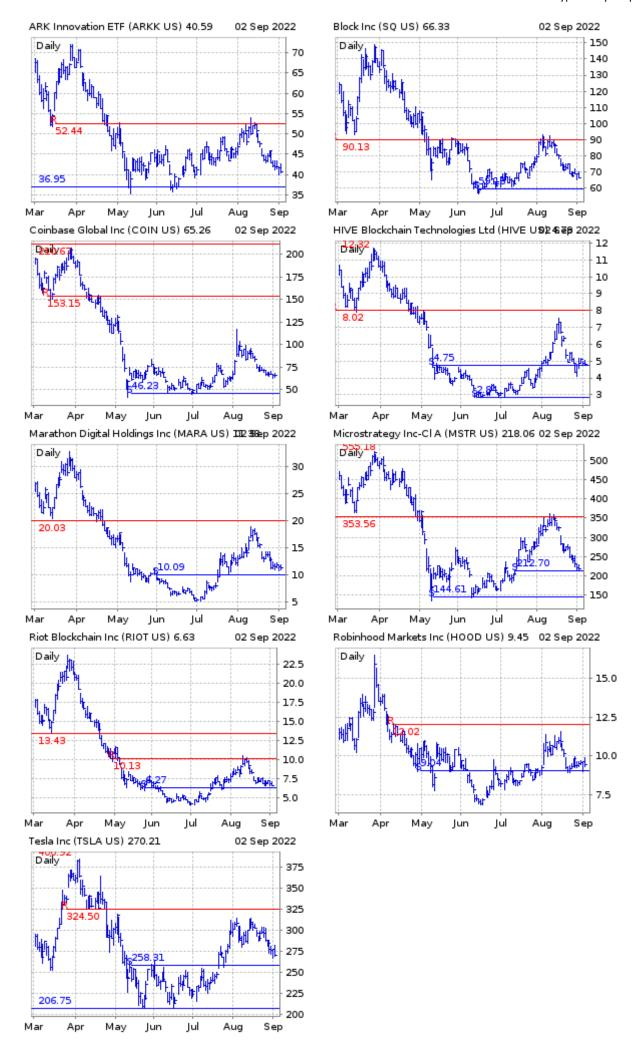


Crypto Related Assets

Name	Close	Daily Ch %	Wk Ch %	Trend Score	RSI
ARK Innovation ETF	40.59	-2.7%	-5.3%	-1	46
Block Inc	66.33	-3.5%	-3.7%	-1	50
Coinbase Global Inc	65.26	-0.4%	-2.2%	-10	56
HIVE Blockchain Technologies Ltd	4.79	-1.2%	+10.6%	+9	57
Marathon Digital Holdings Inc	11.38	-1.1%	+0.3%	+9	53
Microstrategy Inc-Cl A	218.06	-1.3%	-12.5%	-1	47
Riot Blockchain Inc	6.63	-3.2%	-2.4%	-10	52
Robinhood Markets Inc	9.45	-1.9%	+0.7%	+9	56
Tesla Inc	270.21	-2.5%	-6.2%	+21	53

Crypto equities were generally lower and have given up August gains.

© 2022 Stockcube Research Ltd Page 6 of 8



© 2022 Stockcube Research Ltd Page 7 of 8

The information is provided as general market commentary and should not be the basis for making investment d ecisions or be construed as investment advice with respect to any digital asset. Any person considering trading digital assets should seek independent advice on the suitability of any particular digital asset. Planet Crypto Web Publishing disclaims any liability arising from the use of the information provided.

Copyright 2022 Planet Crypto Web Publishing Limited

Data supplied by Brave New Coin

© 2022 Stockcube Research Ltd Page 8 of 8