Crypto Daily Summary

1 September 2022



Headlines

Crypto assets were modestly better yesterday.

Michael Saylor, now Executive Chairman of Microstrategy, which holds 14,000 Bitcoin, is sued by Washington DC Attorney General for tax fraud.

Major Coin Summary

Name	Close	Daily Ch %	Wk Ch	Wk Ch %	RSI
Bitcoin	20,051.31	+1.3%	-1323.42	-6.2%	41
Ethereum	1,552.56	+1.8%	-105.23	-6.3%	50
Nasdaq Crypto Index	1,263.55	+1.5%	-95.35	-7.0%	46

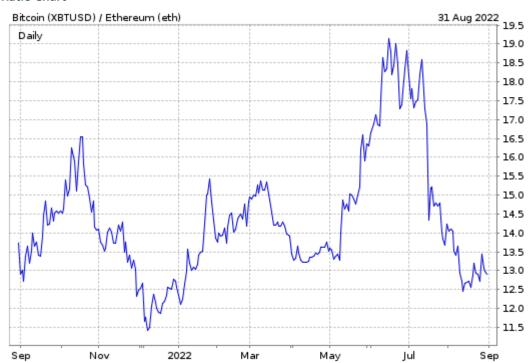
Major Coins were modestly higher, finding short term support.

© 2022 Stockcube Research Ltd Page 1 of 8





Ratio Chart



Shitcoins were on balance modestly better. Weaker coins test recent lows.

© 2022 Stockcube Research Ltd Page 2 of 8



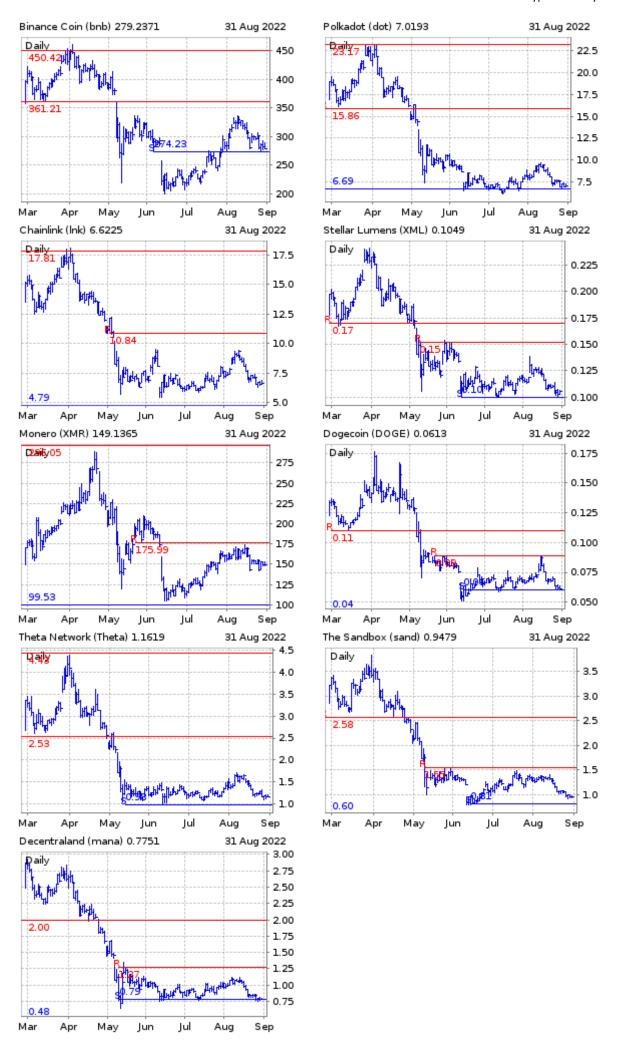
Shitcoin Summary Table

Name	Close	Daily Δ%	Wk∆%	RSI	Trend		
Smart Contract Coins							
Near Protocol	4.38	+4.2%	+2.5%	50	-19		
Stellar Lumens	.10	+2.2%	-4.3%	46	-19		
Polygon	.83	+2.2%	+2.3%	49	+9		
Ripple	.33	+1.6%	-3.9%	44	-19		
Thorchain	1.92	+1.4%	-12.4%	40	-19		
Solana	31.55	+0.2%	-9.8%	39	-19		
Fantom	.27	-0.3%	-9.5%	44	-19		
Cosmos	11.84	-0.8%	-9.2%	54	0		
Binance Coin	279.24	-0.9%	-5.9%	53	+9		
Avalance	19.18	-1.2%	-16.8%	42	-19		
Cardano	.45	-1.3%	-2.6%	45	-19		
Cross Chain Coins							
Chainlink	6.62	+0.9%	-7.2%	49	-10		
Polkadot	7.02	+0.5%	-7.4%	48	-19		
Privacy Coins							
Stellar Lumens	.10	+2.2%	-4.3%	46	-19		
Monero	149.14	+0.2%	-1.1%	50	+1		
Memecoins							
Dogecoin	.06	-0.6%	-9.9%	45	-19		
Gaming Coins							
Theta Network	1.16	+0.5%	-5.4%	48	-19		
Decentraland	.78	+0.1%	-7.0%	41	-19		
The Sandbox	.95	-0.9%	-9.8%	32	-19		

© 2022 Stockcube Research Ltd Page 3 of 8



© 2022 Stockcube Research Ltd Page 4 of 8

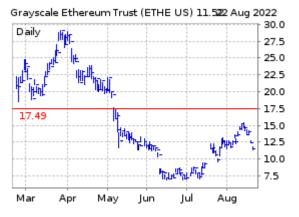


© 2022 Stockcube Research Ltd Page 5 of 8

Crypto Funds

Name	Close	Daily Ch %	Wk Ch %	Trend Score	RSI
Bitcoin Investment Trust	12.53	+2.0%	-7.7%	n/a	40
Grayscale Ethereum Trust	11.52	-7.5%	-21.4%	n/a	59





Crypto Related Assets

Name	Close	Daily Ch %	Wk Ch %	Trend Score	RSI
ARK Innovation ETF	41.88	-0.1%	-5.9%	-1	44
Block Inc	68.91	-0.2%	-5.1%	-1	48
Coinbase Global Inc	66.80	-0.3%	-6.5%	-10	48
HIVE Blockchain Technologies Ltd	5.09	+4.1%	-0.2%	+9	56
Marathon Digital Holdings Inc	11.85	+2.8%	-14.0%	+9	49
Microstrategy Inc-Cl A	231.56	-3.6%	-15.6%	+9	43
Riot Blockchain Inc	7.17	+4.1%	-1.6%	0	50
Robinhood Markets Inc	9.55	+0.8%	+2.5%	+9	53
Tesla Inc	275.61	-0.8%	-7.2%	+21	51

Crypto related equities were also better on balance; Hive and Riot Blockchain find short term support, but Microstrategy is failing to hold 250 level.

© 2022 Stockcube Research Ltd Page 6 of 8



© 2022 Stockcube Research Ltd Page 7 of 8

The information is provided as general market commentary and should not be the basis for making investment d ecisions or be construed as investment advice with respect to any digital asset. Any person considering trading digital assets should seek independent advice on the suitability of any particular digital asset. Planet Crypto Web Publishing disclaims any liability arising from the use of the information provided.

Copyright 2022 Planet Crypto Web Publishing Limited

Data provided by Brave New Coin

© 2022 Stockcube Research Ltd Page 8 of 8