Crypto Daily Snapshot

2 September 2022



Headlines

Crypto assets were mixed yesterday.

Binance CEO Changpeng Zhao (known as CZ and not a Bond villain) denies that Binance is a Chinese company.

Major Coin Summary

Name	Close	Daily Ch %	Wk Ch	Wk Ch %	RSI
Bitcoin	20,125.93	+0.4%	-1459.50	-6.8%	46
Ethereum	1,588.98	+2.3%	-108.10	-6.4%	54
Nasdaq Crypto Index	1,255.68	-0.6%	-101.91	-7.5%	47

Ethereum finds some support above 1500; Bitcoin still tests recent lows.

© 2022 Stockcube Research Ltd Page 1 of 7





Ratio Chart



Cosmos and Polygon were the best performers yesterday, both reasserting short term uptrends. Along with Binance Coin, these have the best short term technicals.

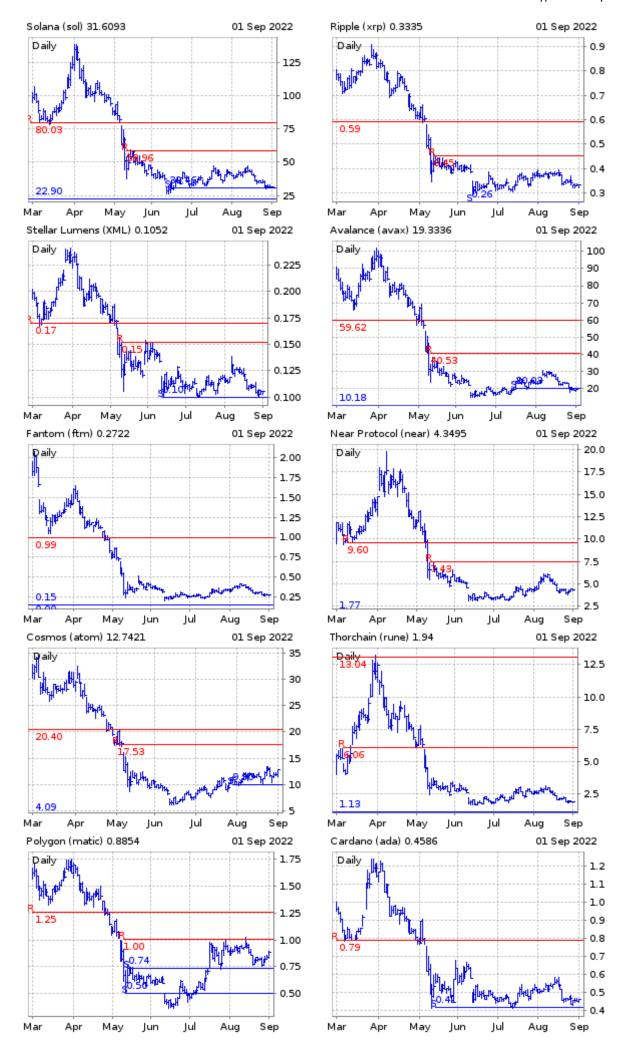
© 2022 Stockcube Research Ltd Page 2 of 7



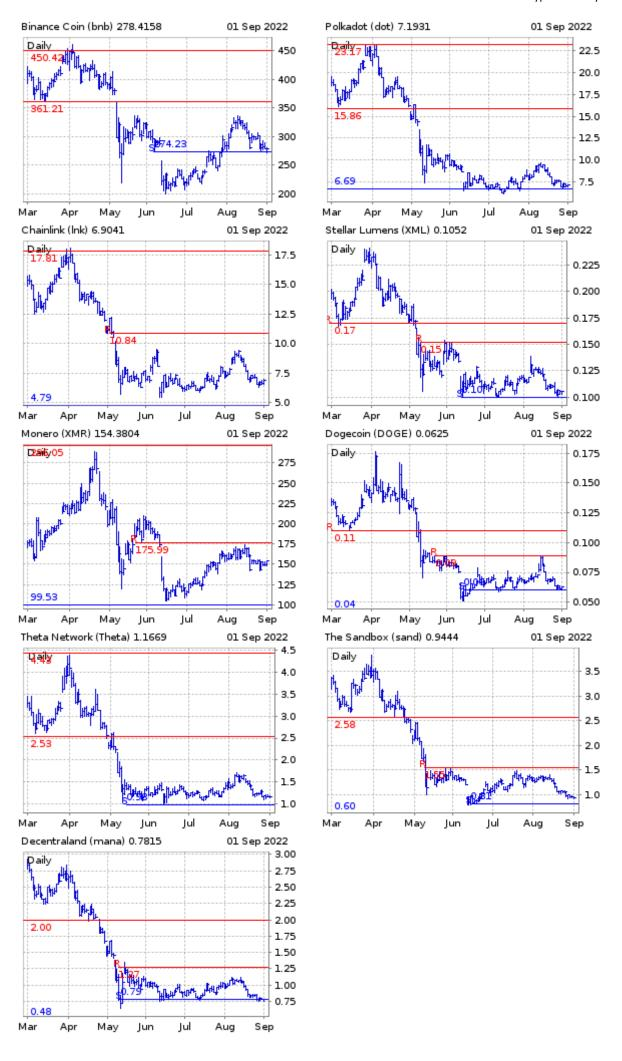
Shitcoin Summary Table

Name	Close	Daily Δ%	Wk∆%	RSI	Trend			
Smart Contract Coins								
Cosmos	12.74	+7.6%	-1.1%	63	+9			
Polygon	.89	+6.2%	+7.9%	56	+9			
Cardano	.46	+2.7%	-1.5%	48	-19			
Thorchain	1.94	+1.2%	-11.5%	44	-19			
Avalance	19.33	+0.8%	-16.1%	47	-19			
Stellar Lumens	.11	+0.3%	-4.8%	50	-19			
Solana	31.61	+0.2%	-10.7%	43	-19			
Ripple	.33	+0.2%	-4.8%	50	-19			
Binance Coin	278.42	-0.3%	-7.7%	57	+9			
Fantom	.27	-0.4%	-11.5%	46	-19			
Near Protocol	4.35	-0.8%	+0.4%	54	-19			
Cross Chain Coins								
Chainlink	6.90	+4.3%	-3.3%	52	-10			
Polkadot	7.19	+2.5%	-5.3%	52	-19			
Privacy Coins								
Monero	154.38	+3.5%	+0.1%	53	+1			
Stellar Lumens	.11	+0.3%	-4.8%	50	-19			
Memecoins								
Dogecoin	.06	+2.0%	-9.8%	50	-19			
Gaming Coins								
Decentraland	.78	+0.8%	-7.1%	44	-19			
Theta Network	1.17	+0.4%	-8.1%	50	-19			
The Sandbox	.94	-0.4%	-10.5%	36	-19			

© 2022 Stockcube Research Ltd Page 3 of 7



© 2022 Stockcube Research Ltd Page 4 of 7

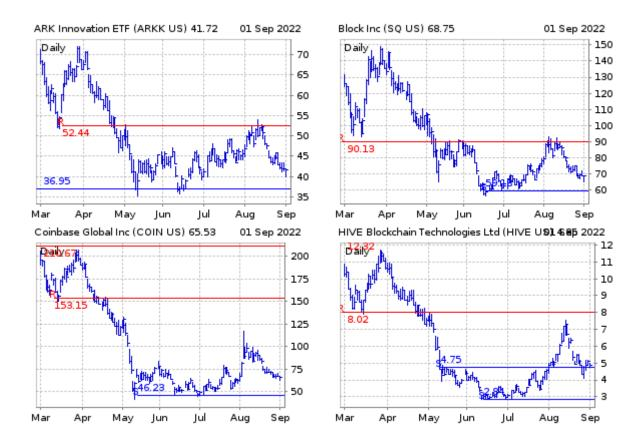


© 2022 Stockcube Research Ltd Page 5 of 7

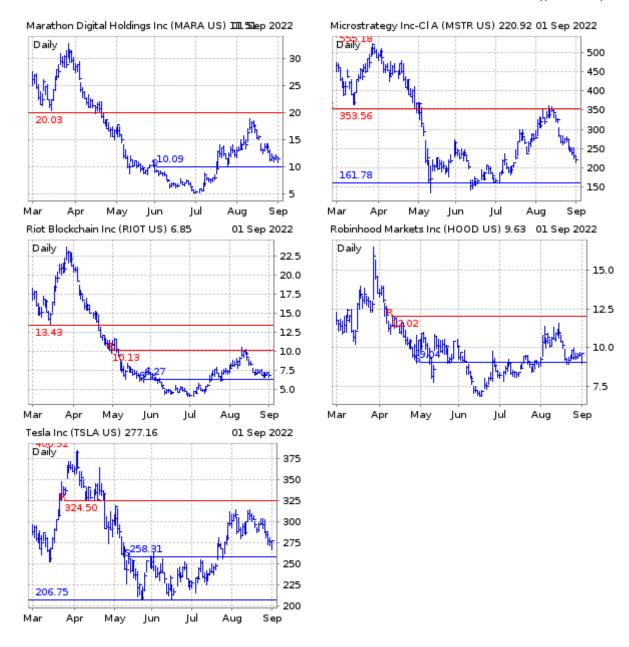
Crypto Related Assets

Name	Close	Daily Ch %	Wk Ch %	Trend Score	RSI
ARK Innovation ETF	41.72	-0.4%	-8.9%	-1	45
Block Inc	68.75	-0.2%	-7.9%	-1	48
Coinbase Global Inc	65.53	-1.9%	-8.2%	-10	49
HIVE Blockchain Technologies Ltd	4.85	-4.7%	-0.8%	+9	56
Marathon Digital Holdings Inc	11.51	-2.9%	-10.6%	+9	50
Microstrategy Inc-Cl A	220.92	-4.6%	-19.0%	+9	43
Riot Blockchain Inc	6.85	-4.5%	-7.8%	-10	51
Robinhood Markets Inc	9.63	+0.8%	-1.8%	+9	54
Tesla Inc	277.16	+0.6%	-6.4%	+21	52

Crypto related equities moved lower. Hive tests short term support while marathon and Microstrategy approach short term support at 10 and 200 respectively.



© 2022 Stockcube Research Ltd Page 6 of 7



The information is provided as general market commentary and should not be the basis for making investment d ecisions or be construed as investment advice with respect to any digital asset. Any person considering trading digital assets should seek independent advice on the suitability of any particular digital asset. Planet Crypto Web Publishing disclaims any liability arising from the use of the information provided.

Copyright 2022 Planet Crypto Web Publishing Limited

© 2022 Stockcube Research Ltd Page 7 of 7