Crypto Daily Snapshot

23 August 2022



Headlines

Crypto assets stabilise after sharp recent falls.

Bored Apes NFT floor price falls 30% in last month.

Major Coin Summary

Name	Close	Daily Ch %	Wk Ch	Wk Ch %	RSI
Bitcoin	21,413.55	+2.7%	-2745.42	-11.4%	54
Ethereum	1,622.31	+0.2%	-285.97	-15.0%	63
Nasdaq Crypto Index	1,305.65	-2.9%	-211.01	-13.9%	57

Bitcoin stabilises after retracement of recent gains; Ethereum finds support above 1440.

© 2022 Stockcube Research Ltd Page 1 of 8





The ratio chart confirms support at 12.5.

Ratio Chart



Shitcoins also generally stabilise after recent falls. The coins with better trend scores generally find short term supports, namely Binance Coin above 275 and Polygon above 0.75. Weaker coins have traded back down to the bottom of recent ranges such as Cardano and Polkadot.

© 2022 Stockcube Research Ltd Page 2 of 8



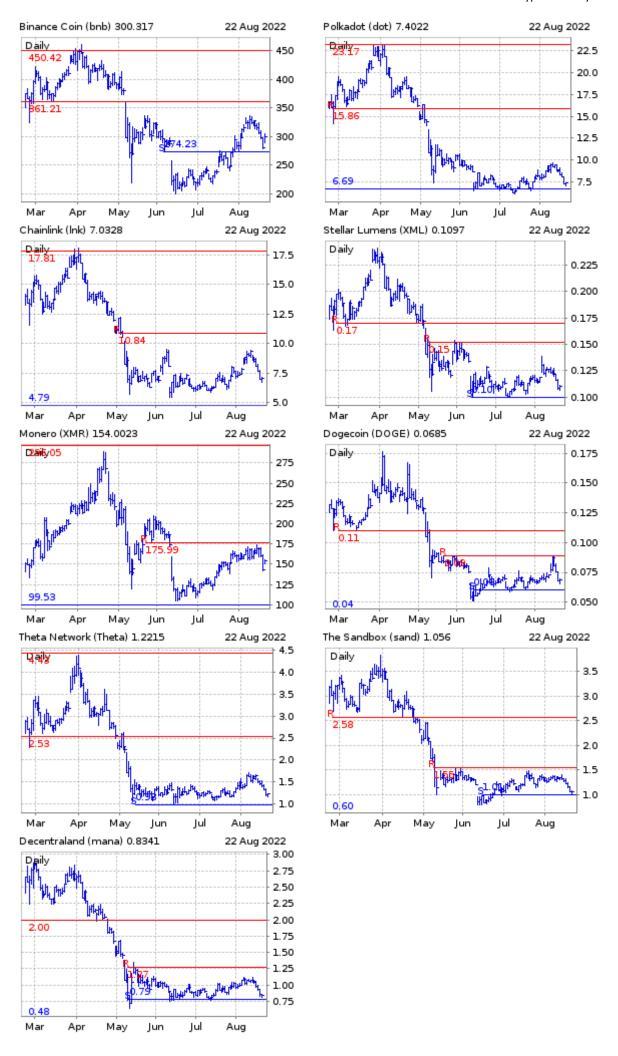
Shitcoin Summary Table

Name	Close	Daily ∆%	Wk∆%	RSI	Trend		
Smart Contract Coins							
Binance Coin	300.32	+7.3%	-6.0%	63	+11		
Polygon	.81	+5.1%	-14.6%	57	+9		
Cosmos	11.10	+2.7%	-2.5%	59	0		
Ripple	.35	+2.4%	-8.3%	54	-19		
Thorchain	2.13	+1.9%	-21.2%	50	-19		
Cardano	.46	+1.9%	-16.6%	53	-19		
Stellar Lumens	.11	+1.0%	-11.1%	52	-19		
Avalance	22.61	+0.3%	-18.4%	55	-19		
Solana	35.51	-1.3%	-19.1%	51	-19		
Fantom	.30	-1.3%	-20.4%	55	-19		
Near Protocol	4.13	-3.1%	-23.8%	55	-10		
Cross Chain Coins							
Chainlink	7.03	+1.6%	-18.9%	55	0		
Polkadot	7.40	+0.9%	-16.0%	55	-19		
Privacy Coins							
Monero	154.00	+8.0%	-6.1%	60	+9		
Stellar Lumens	.11	+1.0%	-11.1%	52	-19		
Memecoins							
Dogecoin	.07	+0.4%	-10.9%	55	-19		
Gaming Coins							
Theta Network	1.22	+1.1%	-18.5%	52	-19		
The Sandbox	1.06	+0.1%	-19.9%	46	-19		
Decentraland	.83	-1.7%	-21.2%	51	-19		

© 2022 Stockcube Research Ltd Page 3 of 8



© 2022 Stockcube Research Ltd Page 4 of 8

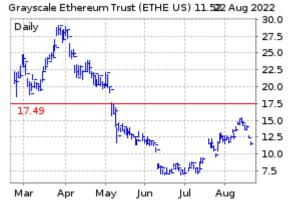


© 2022 Stockcube Research Ltd Page 5 of 8

Crypto Funds

Name	Close	Daily Ch %	Wk Ch %	Trend Score	RSI
Bitcoin Investment Trust	13.14	-1.4%	-13.7%	n/a	53
Grayscale Ethereum Trust	11.52	-7.5%	-21.4%	n/a	59



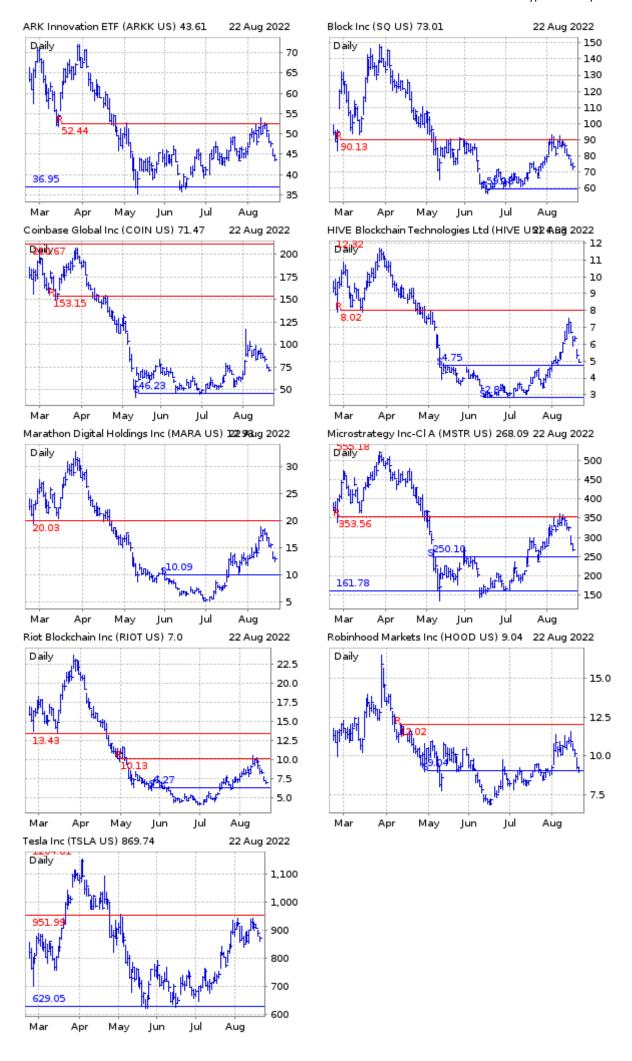


Crypto Related Assets

Name	Close	Daily Ch %	Wk Ch %	Trend Score	RSI
ARK Innovation ETF	43.61	-2.4%	-16.4%	+9	50
Block Inc	73.01	-1.8%	-15.8%	+9	55
Coinbase Global Inc	71.47	-3.5%	-22.3%	0	56
HIVE Blockchain Technologies Ltd	4.93	-7.3%	-32.3%	+9	60
Marathon Digital Holdings Inc	12.93	-1.9%	-26.7%	+9	60
Microstrategy Inc-Cl A	268.09	-5.3%	-23.2%	+9	59
Riot Blockchain Inc	7.00	-3.4%	-28.3%	0	59
Robinhood Markets Inc	9.04	-2.4%	-17.9%	+9	54
Tesla Inc	869.74	-2.3%	-6.3%	+9	64

Crypto related equities had another down day with Hive now retracing to support around 4.75, Microstrategy approaches 250. Coinbase dips support at 75.

© 2022 Stockcube Research Ltd Page 6 of 8



© 2022 Stockcube Research Ltd Page 7 of 8

The information is provided as general market commentary and should not be the basis for making investment d ecisions or be construed as investment advice with respect to any digital asset. Any person considering trading digital assets should seek independent advice on the suitability of any particular digital asset. Planet Crypto Web Publishing disclaims any liability arising from the use of the information provided.

Copyright 2022 Planet Crypto Web Publishing Limited

Data supplied by Brave Coin New Coin

© 2022 Stockcube Research Ltd Page 8 of 8