Crypto Daily Snapshot

26 August 2022



Headlines

Crypto Currencies had a positive day while Crypto related equities were more mixed.

Snoop Dogg and Eminem will bring their Bored Ape NFTs to the MTV Video Music Awards. They will perform their song "From the D to the LBC" from the as yet unfinished Yuga Labs metaverse "Otherside".

Major Coin Summary

| Name | Close | Daily Ch % | Wk Ch | Wk Ch % | RSI |
|---------------------|-----------|------------|----------|---------|-----|
| Bitcoin | 21,585.43 | +1.0% | -1630.39 | -7.0% | 47 |
| Ethereum | 1,697.08 | +2.4% | -153.03 | -8.3% | 54 |
| Nasdaq Crypto Index | 1,357.59 | -0.1% | -118.39 | -8.0% | 53 |

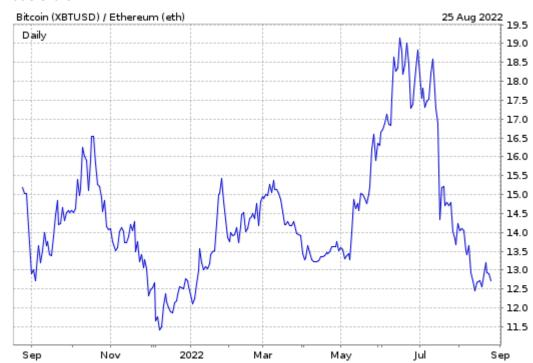
Bitcoin and Ethereum now trade short term ranges.

© 2022 Stockcube Research Ltd Page 1 of 8





Ratio Chart



Shitcoins had a mildly positive day. Cosmos tests top of the recent range.

© 2022 Stockcube Research Ltd Page 2 of 8



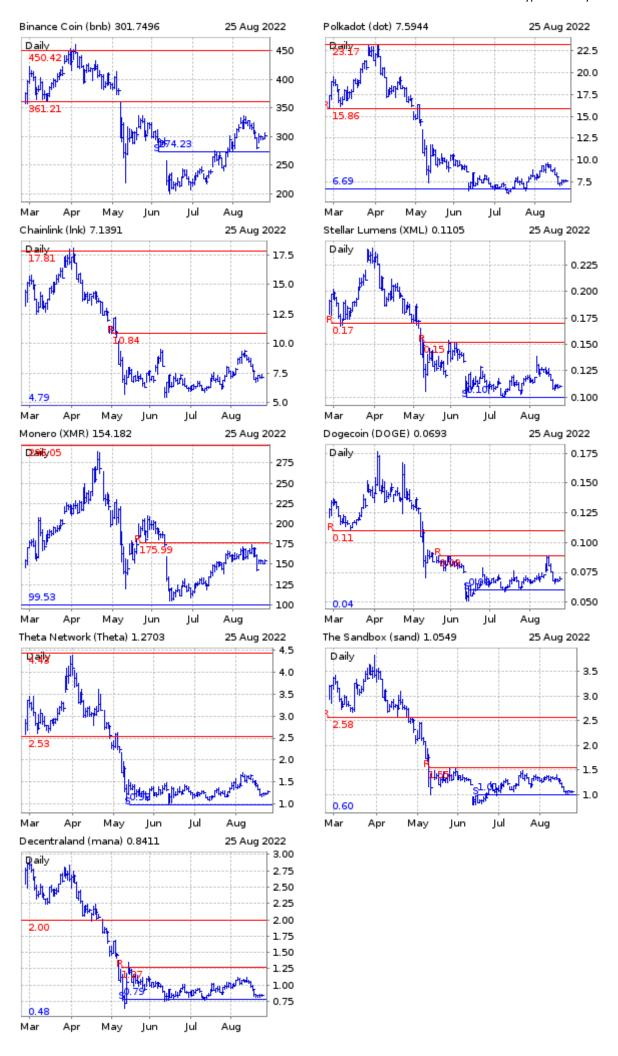
Shitcoin Summary Table

| Name | Close | Daily Δ% | Wk∆% | RSI | Trend | | |
|----------------------|--------|----------|--------|-----|-------|--|--|
| Smart Contract Coins | | | | | | | |
| Fantom | .31 | +1.9% | -7.1% | 51 | -19 | | |
| Binance Coin | 301.75 | +1.7% | +1.2% | 58 | +11 | | |
| Cardano | .47 | +1.5% | -9.5% | 47 | -19 | | |
| Near Protocol | 4.33 | +1.3% | -11.1% | 52 | -19 | | |
| Solana | 35.38 | +1.2% | -10.6% | 41 | -19 | | |
| Ripple | .35 | +1.1% | -5.9% | 46 | -19 | | |
| Stellar Lumens | .11 | +0.8% | -4.9% | 48 | -19 | | |
| Polygon | .82 | +0.7% | -4.4% | 43 | +9 | | |
| Thorchain | 2.19 | +0.2% | -8.5% | 44 | -19 | | |
| Avalance | 23.05 | +0.0% | -5.0% | 48 | -19 | | |
| Cosmos | 12.89 | -1.1% | +12.1% | 60 | 0 | | |
| Cross Chain Coins | | | | | | | |
| Polkadot | 7.59 | +0.2% | -6.3% | 50 | -19 | | |
| Chainlink | 7.14 | +0.0% | -6.9% | 51 | -10 | | |
| Privacy Coins | | | | | | | |
| Monero | 154.18 | +2.3% | -3.9% | 52 | +9 | | |
| Stellar Lumens | .11 | +0.8% | -4.9% | 48 | -19 | | |
| Memecoins | | | | | | | |
| Dogecoin | .07 | +1.9% | -7.7% | 51 | -19 | | |
| Gaming Coins | | | | | | | |
| Theta Network | 1.27 | +3.4% | -4.5% | 49 | -19 | | |
| Decentraland | .84 | +0.9% | -9.5% | 46 | -19 | | |
| The Sandbox | 1.05 | +0.4% | -9.2% | 36 | -19 | | |

© 2022 Stockcube Research Ltd Page 3 of 8



© 2022 Stockcube Research Ltd Page 4 of 8



© 2022 Stockcube Research Ltd Page 5 of 8

Crypto Funds

| Name | Close | Daily Ch % | Wk Ch % | Trend Score | RSI |
|---------------------------------|-------|------------|---------|-------------|-----|
| Bitcoin Investment Trust | 13.56 | -0.1% | -7.0% | n/a | 47 |
| Grayscale Ethereum Trust | 11.52 | 2.5% | -21.4% | n/a | 59 |

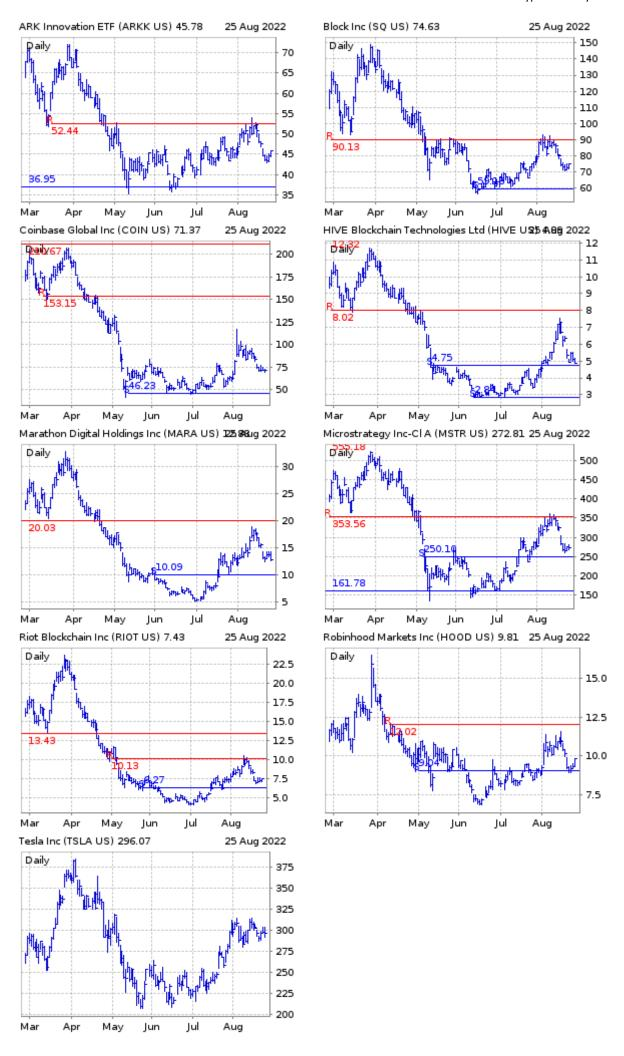


Crypto Related Assets

| Name | Close | Daily Ch % | Wk Ch % | Trend Score | RSI |
|----------------------------------|--------|------------|---------|-------------|-----|
| ARK Innovation ETF | 45.78 | +2.9% | -3.6% | +9 | 52 |
| Block Inc | 74.63 | +2.8% | -6.4% | -1 | 55 |
| Coinbase Global Inc | 71.37 | -0.2% | -14.5% | 0 | 55 |
| HIVE Blockchain Technologies Ltd | 4.89 | -4.1% | -22.6% | +9 | 56 |
| Marathon Digital Holdings Inc | 12.88 | -6.5% | -17.4% | +9 | 56 |
| Microstrategy Inc-Cl A | 272.81 | -0.6% | -15.9% | +9 | 56 |
| Riot Blockchain Inc | 7.43 | +1.9% | -10.3% | 0 | 55 |
| Robinhood Markets Inc | 9.81 | +5.3% | -3.5% | +9 | 56 |
| Tesla Inc | 296.07 | -0.3% | -2.2% | +19 | 64 |

Crypto related equities were mixed, Marathon falling by 6.5% and Robinhood improving by 5%. The latter finds support at 9.

© 2022 Stockcube Research Ltd Page 6 of 8



© 2022 Stockcube Research Ltd Page 7 of 8

The information is provided as general market commentary and should not be the basis for making investment d ecisions or be construed as investment advice with respect to any digital asset. Any person considering trading digital assets should seek independent advice on the suitability of any particular digital asset. Planet Crypto Web Publishing disclaims any liability arising from the use of the information provided.

Copyright 2022 Planet Crypto Web Publishing Limited

Data By Brave New Coin

© 2022 Stockcube Research Ltd Page 8 of 8