Crypto Daily Snapshot

28 August 2022



Headlines

Crypto assets fall sharply across the board as stocks Indices tumble in relation to Fed comments. Crypto assets are clearly and unambiguously in the same bracket as speculative Stockmarket/risk assets and are captured in this category for the time being.

Several assets including Bitcoin have now retraced the vast majority of their recent up moves.

Major Coin Summary

Name	Close	Daily Ch %	Wk Ch	Wk Ch %	RSI
Bitcoin	20,286.63	-6.0%	-569.14	-2.7%	40
Ethereum	1,510.19	-11.0%	-108.34	-6.7%	49
Nasdaq Crypto Index	1,281.28	-5.6%	-62.78	-4.7%	46

Bitcoin re-tests support around 20000 and Ethereum falls back near to short term support around 1440.

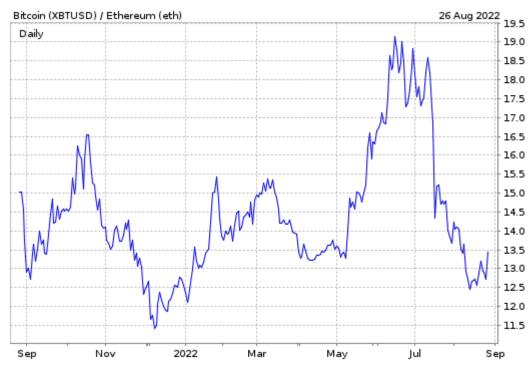
© 2022 Stockcube Research Ltd Page 1 of 8





The ratio chart improves and forms short term base.

Ratio Chart



Shitcoins suffer losses of 7-10%, in line with major coins.

Avalanche tests support at 20, Binance at 275,

Cardano tests recent lows as does Solana, Decentraland, The Sandbox and Polkadot.

© 2022 Stockcube Research Ltd Page 2 of 8



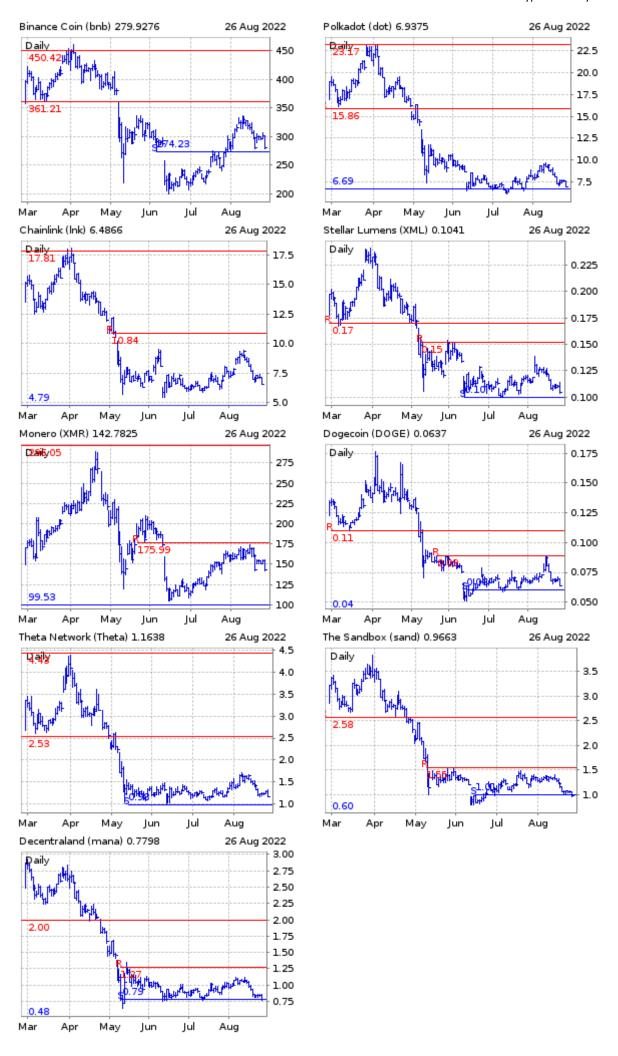
Shitcoin Summary Table

Name	Close	Daily Δ%	Wk∆%	RSI	Trend		
Smart Contract Coins							
Ripple	.34	-2.7%	+1.1%	43	-19		
Stellar Lumens	.10	-5.8%	-4.1%	42	-19		
Polygon	.77	-6.4%	-0.6%	42	+9		
Cardano	.43	-7.1%	-4.4%	40	-19		
Binance Coin	279.93	-7.2%	+0.0%	52	+11		
Near Protocol	3.95	-9.0%	-7.5%	46	-19		
Solana	31.83	-10.0%	-11.5%	36	-19		
Avalance	20.72	-10.1%	-8.1%	44	-19		
Cosmos	11.56	-10.3%	+6.9%	53	0		
Thorchain	1.96	-10.8%	-6.5%	40	-19		
Fantom	.27	-10.9%	-8.8%	42	-19		
Cross Chain Coins							
Polkadot	6.94	-8.6%	-5.4%	45	-19		
Chainlink	6.49	-9.1%	-6.3%	46	-10		
Privacy Coins							
Stellar Lumens	.10	-5.8%	-4.1%	42	-19		
Monero	142.78	-7.4%	+0.2%	49	+9		
Memecoins							
Dogecoin	.06	-8.1%	-6.6%	46	-19		
Gaming Coins							
Decentraland	.78	-7.3%	-8.1%	38	-19		
Theta Network	1.16	-8.4%	-3.7%	46	-19		
The Sandbox	.97	-8.4%	-8.4%	31	-19		

© 2022 Stockcube Research Ltd Page 3 of 8



© 2022 Stockcube Research Ltd Page 4 of 8

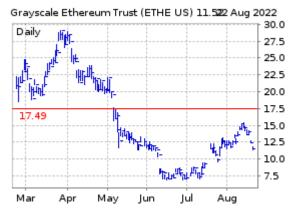


© 2022 Stockcube Research Ltd Page 5 of 8

Crypto Funds

Name	Close	Daily Ch %	Wk Ch %	Trend Score	RSI
Bitcoin Investment Trust	12.81	-5.5%	-3.8%	n/a	43
Grayscale Ethereum Trust	11.52	-7.5%	-21.4%	n/a	59



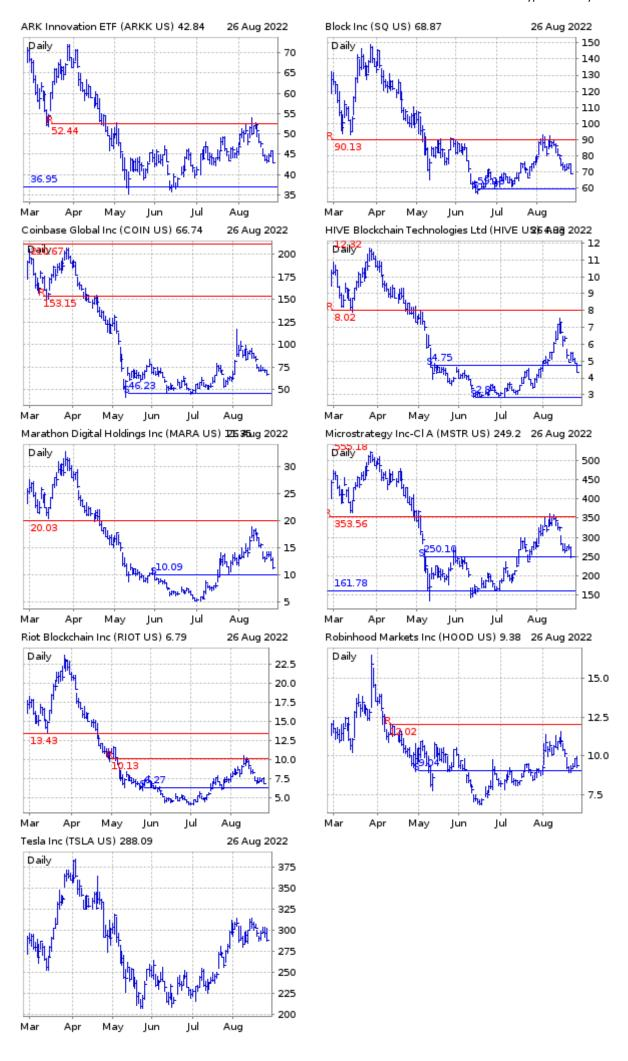


Crypto Related Assets

Name	Close	Daily Ch %	Wk Ch %	Trend Score	RSI
ARK Innovation ETF	42.84	-6.4%	-4.1%	-1	47
Block Inc	68.87	-7.7%	-7.4%	-1	50
Coinbase Global Inc	66.74	-6.5%	-9.9%	0	50
HIVE Blockchain Technologies Ltd	4.33	-11.5%	-18.6%	+9	52
Marathon Digital Holdings Inc	11.35	-11.9%	-13.9%	+9	47
Microstrategy Inc-Cl A	249.20	-8.7%	-11.9%	+9	48
Riot Blockchain Inc	6.79	-8.6%	-6.3%	0	49
Robinhood Markets Inc	9.38	-4.4%	+1.3%	+9	52
Tesla Inc	288.09	-2.7%	-2.9%	+19	61

Crypto equities fall sharply, with Hive breaking short term support at 5, while Marathon tests support at 10 and Microstrategy at 250.

© 2022 Stockcube Research Ltd Page 6 of 8



© 2022 Stockcube Research Ltd Page 7 of 8

The information is provided as general market commentary and should not be the basis for making investment d ecisions or be construed as investment advice with respect to any digital asset. Any person considering trading digital assets should seek independent advice on the suitability of any particular digital asset. Planet Crypto Web Publishing disclaims any liability arising from the use of the information provided.

Copyright 2022 Planet Crypto Web Publishing Limited

Data supplied by Brave New Coin.

© 2022 Stockcube Research Ltd Page 8 of 8